

#### STATE OF OKLAHOMA OFFICE OF THE STATE AUDITOR & INSPECTOR

M N G

# OKLAHOMA HORSE RACING COMMISSION STATISTICAL AUDIT REPORT OF GAMING OPERATIONS

BLUE RIBBON DOWNS RACINO, WILL ROGERS DOWNS AND REMINGTON PARK

**APRIL 2006** 



JEFF A. McMahan, CFE Oklahoma State Auditor & Inspector OKLAHOMA HORSE RACING COMMISSION
STATISTICAL REPORT OF GAMING OPERATIONS
BLUE RIBBON DOWNS RACINO, WILL ROGERS DOWNS
AND REMINGTON PARK
APRIL 2006

This publication is printed and issued by the State Auditor and Inspector as authorized by 74 O.S. 2001, § 212 and 74 O.S. 2001, § 3105. Forty copies have been prepared and distributed at a cost of \$81.95. Copies have been deposited with the Publications Clearinghouse of the Oklahoma Department of Libraries.

Jeff A. McMahan State Auditor and Inspector

May 15, 2006

#### TO THE MEMBERS OF THE OKLAHOMA HORSE RACING COMMISSION

Transmitted herewith is the Statistical Report of Gaming Operations for Blue Ribbon Downs Racino, Will Rogers Downs and Remington Park for the month of April 2006, which is the result of our monitoring and data accumulation.

We wish to take this opportunity to express our appreciation for the assistance and cooperation extended to our office during this time.

The Office of the State Auditor and Inspector is committed to serve the public interest by providing independent oversight by issuing reports that serve as a management tool to the state. Our goal is to ensure a government, which is accountable to the people of the State of Oklahoma.

Sincerely,

JEFF A. McMAHAN, CFE State Auditor and Inspector

## OKLAHOMA HORSE RACING COMMISSION STATISTICAL REPORT OF GAMING OPERATIONS BLUE RIBBON DOWNS RACINO, WILL ROGERS DOWNS AND REMINGTON PARK FOR THE MONTH OF APRIL 2006

#### **TABLE OF CONTENTS**

	Page
STATE AUDITOR AND INSPECTOR LETTER	
STATISTICAL REPORT OF GAMING OPERATIONS	



Jeff A. McMahan State Auditor and Inspector

#### TO THE MEMBERS OF THE OKLAHOMA HORSE RACING COMMISSION

We compiled the information presented in this report from the statistical data obtained from the gaming vendors and licensees located at Blue Ribbon Downs Racino, Will Rogers Downs and Remington Park for the month of April 2006.

We were not engaged to perform an audit in accordance with generally accepted auditing standards, the objective of which would be the expression of an opinion on specified elements or accounts. Accordingly, we do not express such an opinion. This report relates only to the procedures specified above and does not extend to any financial statements of the racetracks or racinos taken as a whole.

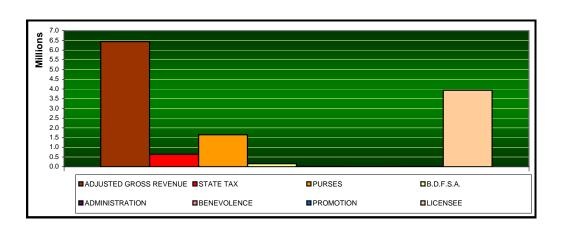
In planning and performing these procedures, we considered the internal control structure of the gaming departments; however, our procedures were substantially less in scope than the procedures we would have applied if we had been engaged to express an opinion on the internal controls. Accordingly, we do not express an opinion on their internal control structure.

Sincerely,

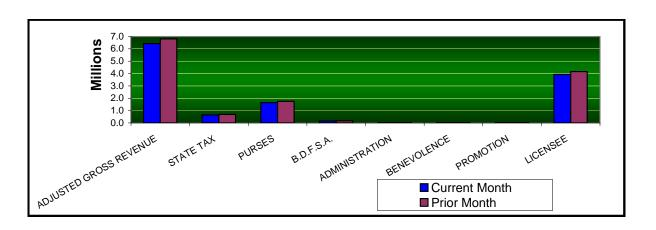
JEFF A. McMAHAN, CFE State Auditor and Inspector

May 12, 2006

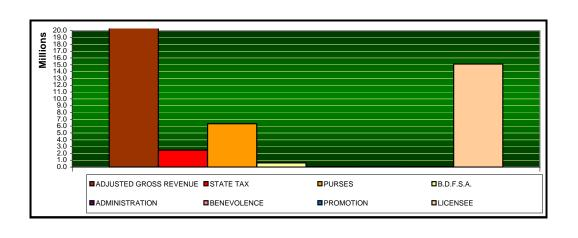
		BLUE RIBBON	WILL ROGERS	REMINGTON
	<b>TOTAL</b>	DOWNS	DOWNS	PARK
Gaming Days This Month	90	30	30	30
Opening Date		10/17/05	12/09/05	11/21/05
Adjusted Gross Revenue	\$6,429,402.04	\$501,405.59	\$906,171.91	\$5,021,824.54
State Tax				
Higher Education Trust Fund	77,152.82	6,016.87	10,874.06	60,261.89
Education Reform	565,787.38	44,123.69	79,743.13	441,920.56
		,		,
Purse Fund				
<u>Purses</u>				
Thoroughbred	806,789.16	49,921.20	90,220.75	666,647.21
Quarterhorse	740,124.44	49,921.20	90,220.75	599,982.49
Paint & Appaloosa	97,807.38	11,093.60	20,049.06	66,664.72
Breeding Development Fund				
Special Account				
Thoroughbred	82,046.35	5,076.73	9,174.99	67,794.63
Quarterhorse	75,266.89	5,076.73	9,174.99	61,015.17
Paint & Appaloosa	9,946.51	1,128.16	2,038.89	6,779.46
<u>Administration</u>				
Thoroughbred	9,116.26	564.08	1,019.44	7,532.74
Quarterhorse	8,362.98	564.08	1,019.44	6,779.46
Paint & Appaloosa	1,105.16	125.35	226.54	753.27
<u>Benevolence</u>				
Thoroughbred	4,558.13	282.04	509.72	3,766.37
Quarterhorse	4,181.49	282.04	509.72	3,389.73
Paint & Appaloosa	552.60	62.68	113.27	376.65
<u>Promotions</u>				
Thoroughbred	9,116.26	564.08	1,019.44	7,532.74
Quarterhorse	8,362.98	564.08	1,019.44	6,779.46
Paint & Appaloosa	1,105.16	125.35	226.54	753.27
Licensee	\$3,928,020.09	\$325,913.63	\$589,011.74	\$3,013,094.72



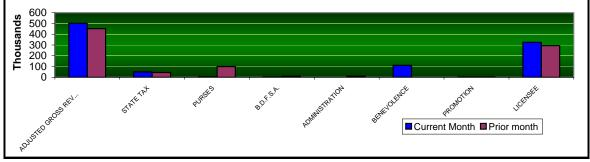
	<u>TOTAL</u>	PRIOR <u>MONTH</u>	% <u>CHANGE</u>	PRIOR <u>YEAR</u>	% <u>CHANGE</u>
Gaming Days	90	93	-3.23%	0	0.00%
Opening Date					
Adjusted Gross Revenue	\$6,429,402.04	\$6,809,820.40	-5.59%	\$0.00	0.00%
State Tax					
Higher Education Trust Fund	77,152.82	81,717.84	-5.59%	0.00	0.00%
Education Reform	565,787.38	599,264.19	-5.59%	0.00	0.00%
Purse Fund					
<u>Purses</u>					
Thoroughbred	806,789.16	857,088.22	-5.87%	0.00	0.00%
Quarterhorse	740,124.44	785,454.03	-5.77%	0.00	0.00%
Paint & Appaloosa	97,807.38	102,911.14	-4.96%	0.00	0.00%
Breeding Development Fund					
Special Account					
Thoroughbred	82,046.35	87,161.51	-5.87%	0.00	0.00%
Quarterhorse	75,266.89	79,876.68	-5.77%	0.00	0.00%
Paint & Appaloosa	9,946.51	10,465.54	-4.96%	0.00	0.00%
<u>Administration</u>					
Thoroughbred	9,116.26	9,684.61	-5.87%	0.00	0.00%
Quarterhorse	8,362.98	8,875.18	-5.77%	0.00	0.00%
Paint & Appaloosa	1,105.16	1,162.84	-4.96%	0.00	0.00%
<u>Benevolence</u>					
Thoroughbred	4,558.13	4,842.31	-5.87%	0.00	0.00%
Quarterhorse	4,181.49	4,437.60	-5.77%	0.00	0.00%
Paint & Appaloosa	552.60	581.42	-4.96%	0.00	0.00%
<u>Promotions</u>					
Thoroughbred	9,116.26	9,684.61	-5.87%	0.00	0.00%
Quarterhorse	8,362.98	8,875.18	-5.77%	0.00	0.00%
Paint & Appaloosa	1,105.16	1,162.84	-4.96%	0.00	0.00%
Licensee	\$3,928,020.09	\$4,156,574.63	-5.50%	\$0.00	0.00%



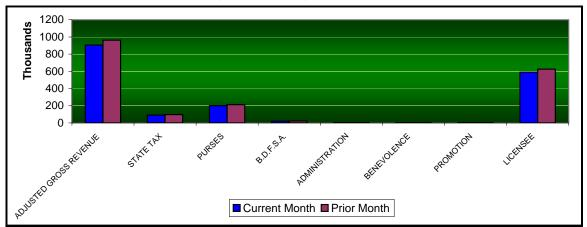
Gaming Days This Year Opening Date	<u>TOTAL</u> 360	BLUE RIBBON DOWNS 120 10/17/05	WILL ROGERS DOWNS 120 12/09/05	REMINGTON PARK 120 11/21/05
Adjusted Gross Revenue	\$24,770,738.49	\$1,780,871.37	\$3,332,278.44	\$19,657,588.68
State Tax Higher Education Trust Fund Education Reform	297,248.93 2,179,825.51	21,370.46 156,716.68	39,987.41 293,241.03	235,891.06 1,729,867.80
Purse Fund _ Purses				
Thoroughbred	3,118,623.47	177,308.00	331,770.57	2,609,544.90
Quarterhorse	2,857,668.98	177,308.00	331,770.57	2,348,590.41
Paint & Appaloosa	374,083.07	39,401.78	73,726.80	260,954.49
Breeding Development Fund				
Special Account				
Thoroughbred	317,148.14	18,031.32	33,739.38	265,377.45
Quarterhorse	290,610.40	18,031.32	33,739.38	238,839.70
Paint & Appaloosa	38,042.35	4,006.96	7,497.65	26,537.74
<u>Administration</u>				
Thoroughbred	35,238.67	2,003.48	3,748.81	29,486.38
Quarterhorse	32,290.03	2,003.48	3,748.81	26,537.74
Paint & Appaloosa	4,226.93	445.22	833.07	2,948.64
<u>Benevolence</u>				
Thoroughbred	17,619.34	1,001.74	1,874.41	14,743.19
Quarterhorse	16,145.03	1,001.74	1,874.41	13,268.88
Paint & Appaloosa	2,113.47	222.61	416.53	1,474.33
<u>Promotions</u>				
Thoroughbred	35,235.67	2,003.48	3,745.81	29,486.38
Quarterhorse	32,287.03	2,003.48	3,745.81	26,537.74
Paint & Appaloosa	4,226.93	445.22	833.07	2,948.64
Licensee	\$15,118,104.49	\$1,157,566.38	\$2,165,984.89	\$11,794,553.21



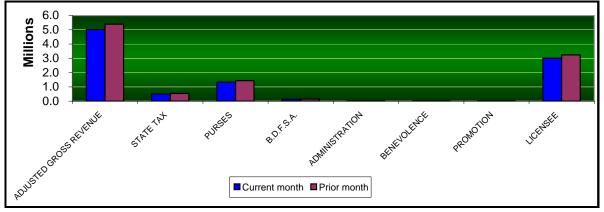
Blue Ribbon Downs	CURRENT	PRIOR	%	PRIOR	%
Gaming Days Opening Date	MONTH 30 10/17/2005	<b>MONTH</b> 31	<u>CHANGE</u> -3.23%	<b>YEAR</b> 0	0.00%
Adjusted Gross Revenue	\$501,405.59	\$451,408.45	11.08%	\$0.00	0.00%
State Tax					
Higher Education Trust Fund	6,016.87	5,416.90	11.08%	0.00	0.00%
Education Reform	44,123.69	39,723.94	11.08%	0.00	0.00%
Purse Fund					
Purses					
Thoroughbred	49,921.20	44,943.35	11.08%	0.00	0.00%
Quarterhorse	49,921.20	44,943.35	11.08%	0.00	0.00%
Paint & Appaloosa	11,093.60	9,987.41	11.08%	0.00	0.00%
Breeding Development Fund					
Special Account					
Thoroughbred	5,076.73	4,570.51	11.08%	0.00	0.00%
Quarterhorse	5,076.73	4,570.51	11.08%	0.00	0.00%
Paint & Appaloosa	1,128.16	1,015.67	11.08%	0.00	0.00%
Administration					
Thoroughbred	564.08	507.83	11.08%	0.00	0.00%
Quarterhorse	564.08	507.83	11.08%	0.00	0.00%
Paint & Appaloosa	125.35	112.85	11.08%	0.00	0.00%
<u>Benevolence</u>					
Thoroughbred	282.04	253.92	11.07%	0.00	0.00%
Quarterhorse	282.04	253.92	11.07%	0.00	0.00%
Paint & Appaloosa	62.68	56.43	11.08%	0.00	0.00%
<u>Promotions</u>					
Thoroughbred	564.08	507.83	11.08%	0.00	0.00%
Quarterhorse	564.08	507.83	11.08%	0.00	0.00%
Paint & Appaloosa	125.35	112.85	11.08%	0.00	0.00%
Licensee	\$325,913.63	\$293,415.49	11.08%	\$0.00	0.00%
<b>"</b> 600 –					



Will Rogers Downs	CURRENT	PRIOR	% CHANCE	PRIOR	% CHANCE
Gaming Days Opening Date	MONTH 30 12/09/05	<u><b>MONTH</b></u> 31	<u>CHANGE</u> -3.23%	<b>YEAR</b> 0	0.00%
Adjusted Gross Revenue	\$906,171.91	\$962,239.29	-5.83%	\$0.00	0.00%
State Tax					
Higher Education Trust Fund	10,874.06	11,546.87	-5.83%	0.00	0.00%
Education Reform	79,743.13	84,677.06	-5.83%	0.00	0.00%
Purse Fund					
Purses					
Thoroughbred	90,220.75	95,802.95	-5.83%	0.00	0.00%
Quarterhorse	90,220.75	95,802.95	-5.83%	0.00	0.00%
Paint & Appaloosa	20,049.06	21,289.54	-5.83%	0.00	0.00%
Breeding Development Fund					
Special Account					
Thoroughbred	9,174.99	9,742.67	-5.83%	0.00	0.00%
Quarterhorse	9,174.99	9,742.67	-5.83%	0.00	0.00%
Paint & Appaloosa	2,038.89	2,165.04	-5.83%	0.00	0.00%
<u>Administration</u>					
Thoroughbred	1,019.44	1,082.52	-5.83%	0.00	0.00%
Quarterhorse	1,019.44	1,082.52	-5.83%	0.00	0.00%
Paint & Appaloosa	226.54	240.56	-5.83%	0.00	0.00%
<u>Benevolence</u>					
Thoroughbred	509.72	541.26	-5.83%	0.00	0.00%
Quarterhorse	509.72	541.26	-5.83%	0.00	0.00%
Paint & Appaloosa	113.27	120.28	-5.83%	0.00	0.00%
<u>Promotions</u>					
Thoroughbred	1,019.44	1,082.52	-5.83%	0.00	0.00%
Quarterhorse	1,019.44	1,082.52	-5.83%	0.00	0.00%
Paint & Appaloosa	226.54	240.56	-5.83%	0.00	0.00%
Licensee	\$589,011.74	\$625,455.54	-5.83%	\$0.00	0.00%



Remington Park	CURRENT	PRIOR	%	PRIOR	%
Gaming Days	<u>MONTH</u> 30	<u>MONTH</u> 31	<u>CHANGE</u> -3.23%	<u>YEAR</u> 0	0.00%
Opening Days	11/21/05	31	-3.2376	U	0.0076
Opening Date	11/21/03				
Adjusted Gross Revenue	\$5,021,824.54	\$5,396,172.66	-6.94%	\$0.00	0.00%
State Tax					
Higher Education Trust Fund	60,261.89	64,754.07	-6.94%	0.00	0.00%
Education Reform	441,920.56	474,863.19	-6.94%	0.00	0.00%
Duras Fund					
Purse Fund Purses					
Thoroughbred	666,647.21	716,341.92	-6.94%	0.00	0.00%
Quarterhorse	599,982.49	644,707.73	-6.94%	0.00	0.00%
Paint & Appaloosa	66,664.72	71,634.19	-6.94%	0.00	0.00%
Breeding Development Fund	00,004.72	71,004.19	-0.94 /0	0.00	0.0078
Special Account					
Thoroughbred	67,794.63	72,848.33	-6.94%	0.00	0.00%
Quarterhorse	61,015.17	65,563.50	-6.94%	0.00	0.00%
Paint & Appaloosa	6,779.46	7,284.83	-6.94%	0.00	0.00%
Administration	0,	.,_000	0.0 . 70	0.00	0.0070
Thoroughbred	7,532.74	8,094.26	-6.94%	0.00	0.00%
Quarterhorse	6,779.46	7,284.83	-6.94%	0.00	0.00%
Paint & Appaloosa	753.27	809.43	-6.94%	0.00	0.00%
Benevolence					
Thoroughbred	3,766.37	4,047.13	-6.94%	0.00	0.00%
Quarterhorse	3,389.73	3,642.42	-6.94%	0.00	0.00%
Paint & Appaloosa	376.65	404.71	-6.93%	0.00	0.00%
<u>Promotions</u>					
Thoroughbred	7,532.74	8,094.26	-6.94%	0.00	0.00%
Quarterhorse	6,779.46	7,284.83	-6.94%	0.00	0.00%
Paint & Appaloosa	753.27	809.43	-6.94%	0.00	0.00%
Licensee	\$3,013,094.72	\$3,237,703.60	-6.94%	\$0.00	0.00%





## OFFICE OF THE STATE AUDITOR & INSPECTOR 2300 NORTH LINCOLN BOULEVARD, ROOM 100 OKLAHOMA CITY, OKLAHOMA 73105-4896 405-521-3495

WWW.SAI.STATE.OK.US